



PIEMME

PRODUCTION LINE OF WALL BOILER FRONT-END

Production line of wall boiler front-ends



The production line of wall boiler front-ends is made up of:

1/ Automatic sheet feeder; 2/ Motorized transport rolls; 3/ Notching-punching bench with manually movable hydraulic units for various measures made up of: n° 4 overhung units for bending angle shear

n° 1+1 overhung unit for head/tail shear n° 1 bridge unit for execution of central hole with pneumatic stop of sheet, operator side mobile:

4/ Motorized transport rolls; 5/ Double bending unit manually movable


for the execution of the two head bends; 6/ Motorized transport rolls;

7/ Double bending unit manually movable for the execution of the two lateral bends; 8/ Motorized transport rolls;

9/ Press for the execution of the central drawing and of the two lateral high bends:

10/ N° 2 guides for die support on two sides of the press: 11/ Control desk.

- Production about 3 pcs/min.




View of the line



Notching bench

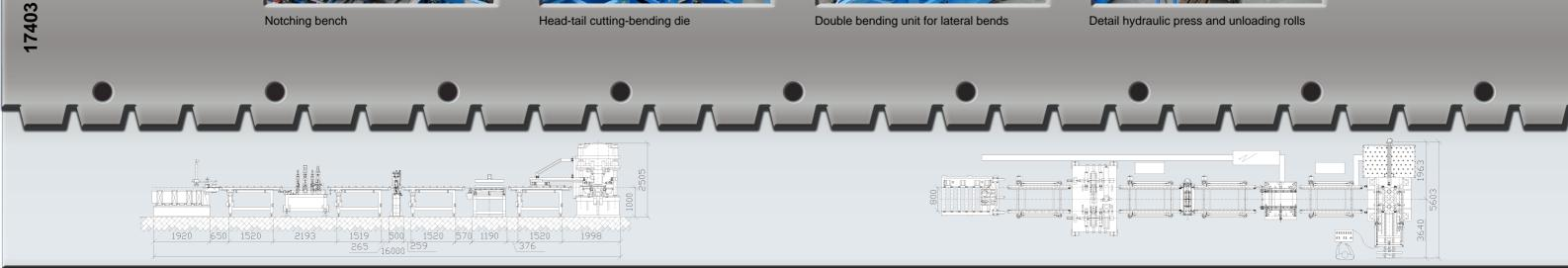


Head-tail cutting-bending die




Double bending unit for lateral bends









Material: Fe pre-painted	
0.7	mm
0.7	
45	Kw
40	r.w
200	NI/1
200	INI/ I
Starting with sheet	
E004E00	
5008500	mm
000+000	
800X800	mm
	0.7 45 200 500x500 800x800

Detail hydraulic press and unloading rolls

